

UniProbe

Flow-No-Flow Switch

Description

The UniProbe Flow-No-Flow Switches, Models UP01 and SP01, are sensitive to the heat dissipation of a fluid. The stainless steel probe houses temperature sensors and a heater element. This combination monitors changes in heat transfer to the fluid. The rate of heat transfer is proportional to the flow rate; therefore, a change from flow to no-flow is detected by the amplifier and causes a relay to switch.

The relay contacts may be connected to operate a warning, shut down equipment, or control a process parameter. Applications include pump shutdown, fan or blower alarms, leak detection and liquid level sensing.

The UniProbe Flow-No-Flow Switch is user-selectable for liquid or gas operation, and comes factory-adjusted for water or air over a fluid temperature range of -40° F to 185° F (-40° C to 85° C). Other fluids may require minor adjustments which are readily accomplished onsite, and once set, the UniProbe provides totally maintenance-free operation.

Features

- Maintenance-free operation; no moving parts
- Operates in corrosive or abrasive liquids and gases
- · Constructed of 316 Stainless Steel
- Other probe materials optional
- NEMA 4X or explosion-proof enclosure available
- Omni-directional flow sensing
- Clean-in-place



UniProbe

Flow-No-Flow Switch

Specifications

Flow Threshold Switch Point (See Note 1 below)

Maximum No-Damage Flow Velocity

Response Time (See Note 1 below) Switch Capacity

Switch Configuration
Operating Temperature Range

Maximum Operating Pressure (See Note 2 below) UP01

SP01

Power Required

0.05–0.5 ft./sec. (Liquid) (1.5–15.3 cm/sec.) 0.5–5.0 ft./sec. (Gas) (15.3–153 cm/sec.)

50 ft./sec. (15.3 m/sec.) (Liquid) 500 ft./sec. (153 m/sec.) (Gas) 3–10 seconds (Liquid) 10–60 seconds (Gas)

7.5 Amperes, non-inductive load 28 VDC or 115 VAC DPDT relay contacts -40° F to 185° F

-40° F to 185° F (-40° C to 85° C)

4000 psig (282 kg/sq. cm) with NPT fitting 250 psig (18 kg/sq. cm) with sanitary clamp 115 VAC @ 125 mA 220 VAC @ 60 mA 24 VDC @ 200 mA 12 VDC, ±1 VDC @ 200 mA

Specifications (cont'd)

Enclosures Probe

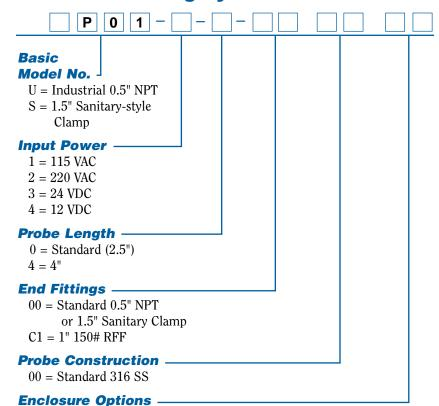
Class I, Div. 1, Group D, NEMA 4X Stainless 316, 1/4" (6.35mm) diameter, 2.5" (63.5mm) long

Note 1: Precise switching velocity and response time depend upon the characteristics of the fluid, viscosity, density and specific heat. Data given should apply to 95% of applications.

Note 2: Extended pressure ratings available upon special request at extra cost.

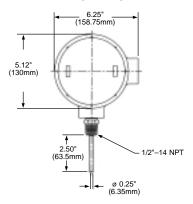
Specifications are for reference only and are subject to change without notice.

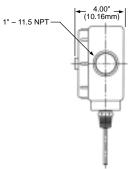
Model Numbering System



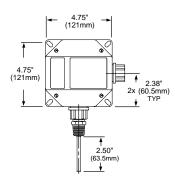
Enclosure Options

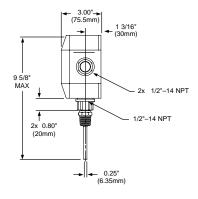
- 8 = CLASS I, DIV. 1, GROUP D





B6 = NEMA 4X





Drawings not to scale.

Local Representative:

B 6 = NEMA 4X - 8 = Group D

